

Wyndmaste	er 100TR
Take-Up System	





FEATURES

- Simple Operator Controls
- Variable Speed DC Spindle Drive
- Uhing Traverse Feeder
- Dancer Loop Control
- Adjustable Tension
- Selectable Overwind / Underwind Operation

OPTIONS

- Non-Contact Loop Control
- Spindle Adapters to Accept Various Reel Cores
- Collapsible Mandrel
- High or Low Limit Shutdown Contacts







POWER REQUIREMENTS

120 VAC, single phase, 5A

MATERIAL WIDTH (MAX)

3.0 Inches

REEL DIAMETER (MAX) 24.0 Inches

SPINDLE MOTOR 76 RPM, 1/8 HP, DC

FEED RATE CAPACITY 1200 IPM @ 5" Core

SPINDLE DIAMETER (Per Customer Request)

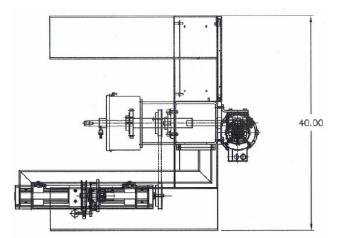
DRIVE PIN (Per Customer Request)

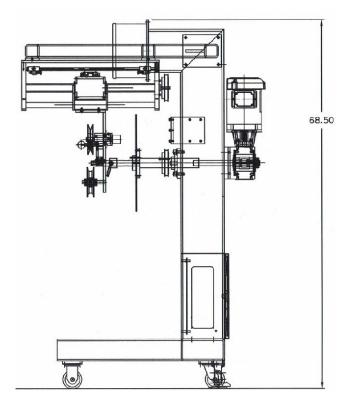
TRAVERSE PITCH

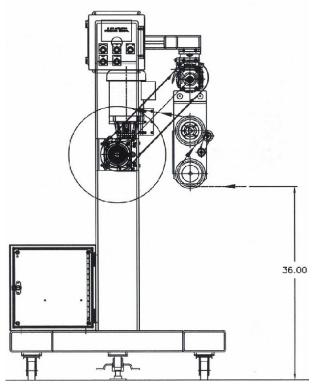
0.00 - 2.00 Inches

FEED DIRECTION

Left to Right or Right to Left (Per Customer Request)









JCR Automation 1426 Ryan Rd New Haven, IN 46774 Phone: 260-493-6606

